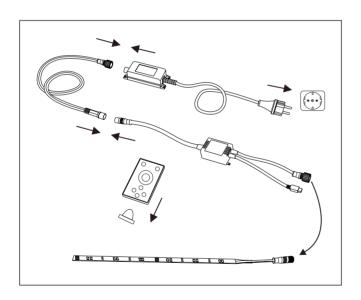
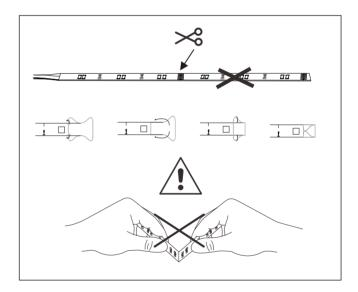
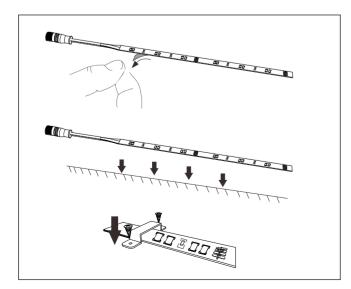


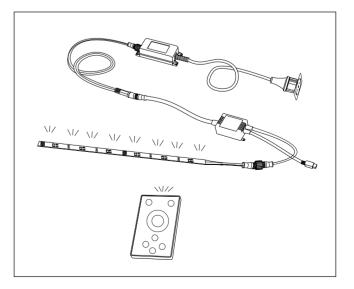
EGLO

Art. No.: 97926





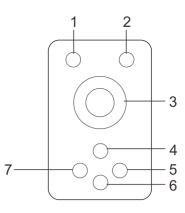




www.eglo.com

Remote Controller Function

- (1) Switches the LED strips off.
- (2) Switches the LED strips on.
- (3) Use the ring to set the color temperature.
- (4) Regulates the brightness upwards.
- (5) Set a warm white color temperature.
- (6) Regulates the brightness downwards.
- (7) Set a cold white color temperature.



Safety notes

-The user of the device must have read and understood these operating instructions prior to its first use in order to safely implement this device.

-The device must only be used when it functions properly. If the device or part of the device is defective, have it repaired by a specialist.

-Always keep the operating instructions within reach.

-If you sell or pass on the device, you must also pass on these operating instructions.

-Never use the unit in a room where there is a danger of explosion or in the vicinity of flammable liquids or gases.

-The unit may only be connected to a grounded socket which has been installed professionally, is grounded and checked.

-Main power voltage and fuse must meet the Technical Data specifications.

-If the power cable or the device is damaged immediately pull out the plug. Do not use the device again and dispose of properly.

-Do not bend, crush or pull the cable, protect from sharp edges, oil and heat.

-If the device is not in use, make sure the plug is pulled out.

-Do not touch the power connector with wet hands! Always unplug by pulling the connector, not the cable.

-Do not lift the device using the cable or use the cable for pur-poses other than intended. -The power cable may not be shortened.

IP44 Suitable for outdoor installation (splash proof)

Risk of damage to the eyes! Never look directly into the LED.